## Singular™ from Ideal Standard

## Solutions for education








## Sector book series



Singular™ from Ideal Standard

Solutions for offices & public spaces



Jdeal Standard







## Ideal Standard is Singular™ The choice is yours.

Singular aims to offer a vast array of solutions from the Ideal Standard catalogue, so you can create your own. From the home to hospitals, we offer bathrooms and washrooms that meet every possible need.

Singular is more than just an idea. To illustrate Singular, we have developed a series of books where both inspiration and solutions come to life to offer endless possibilities and to present real project ideas. From taps to bathroom suites, from design to installation, Singular offers infinite solutions to architects and specifiers thanks to Ideal Standard's highly experienced teams. Our sector books present welldefined solutions with information on styles, dimensions, colour palettes, technical performance, and specific details for each sector. Every one is a guide to rely on. Now, welcome into our educational book.

# Solutions For Education

## Age group / Application

Pre-school	page <b>022</b>
Primary school	page <b>030</b>
Junior school	page <b>040</b>
Secondary school	page <b>048</b>
Accessible bathrooms	page <b>056</b>
Teachers and staff	page <b>064</b>
Boarding school	page <b>080</b>
Sports centres	page <b>096</b>

## Product type

Basins pag	ge <b>110</b>
Taps pa	ge <b>115</b>
Shower pa	ge <b>117</b>
Flush Plates pa	ge <b>117</b>
Bowls page	ge <b>118</b>
Seats pa	ge <b>121</b>
Accessories pag	ge <b>123</b>
Replacement & refurbishment pag	ge <b>124</b>

- .0

- ŀ

# Inspiring solutions for tomorrow.

This brochure brings together all you need to create a modern school washroom. The first sections take you through a journey of washroom designs and advice for each educational stage, including a section on teacher and staff toilets.

The subsequent sections feature all the solutions you are likely to need by product category and beyond, listing images, codes and technical drawings.

and the second




# Where it all comes together.

From inspiration to installation, Singular<sup>™</sup> is our endto-end journey for creating endless cross-category washroom and bathroom solutions for all of our customers.

It's built on our understanding of customer and sector needs, and brings together our specification expertise, design and performance to create solutions that make life easier for everyone.







# Together for a better future.

Together for Better is not just our brand statement, it is a promise that defines our entire business, touching every aspect of what we do.

As one of the leading manufacturers in the bathroom industry, Ideal Standard has an important role to play when it comes to building a more sustainable future for the benefit of society.

That is why we are taking important steps towards achieving and reporting on our environmental, social and governance goals, constantly pushing ourselves to think differently and implement changes that make a real difference.

## 2022 Highlights

2MLN

kWh of renewable energy installed

Through the installation of photovoltaic panels at our solar campus at our Wittlich production facility in 2022.

## 4000t

of plastic waste saved

Through onsite recovery and recycling systems in our acrylic sheet facility.

**100%** sustainably certified timber products

Through a multisite FFS/PEFC certification of all Ideal Standard timber based products.

100%

brass waste recovery

Through onsite recovery and recycling systems in our brass smelting facility.

## **1.2MLN**

kg of timber saved in our baths

Through replacement of all virgin timber in our bathtubs with Bagasse, a byproduct of the sugar production process.



CO<sub>2</sub> reduced

Through switching to 100% renewable electricity in our UK ceramics plant in 2019.



# Are your schools washroom compliant?

## Our expertise at your service

Ideal Standard and Armitage Shanks have been manufacturing school washroom products for over 100 years, ensuring the very best standards are met for children, no matter the stage of their educational journey.

National regulations for learning facilities are critical factors when designing school washrooms, as well as key requirements such as hygiene, comfort, sustainability and durability.

We provide specifiers with relevant solutions for their projects to ensure they're fully compliant and also a range of services including:

Advice on specifications and products

- Queries
- Specification writing
- CAD and BIM Drawings

Download our guide **"Regulations for Specifying School Washrooms"**, essential reading for any project funded by the Education and Skills funding agency (ESFA)

Getting the right specification for schools is important. Please call our technical helpline, **0870 122 8822**, if you have any questions or need specification advice.





## Designing school washrooms

## Your needs



Efficiency of space and flow - design which ensures movement of children through facilities, minimising queuing for WCs, basins and dryers.



Hygiene - reduced splashing in basins, WCs and urinals, and less contact with surfaces, such as taps, doors and worktops.



**Comfort factor** – a space where children will feel calm, use the facilities fully without rushing or feelings of reluctance.



Washroom - circular, discretion, spacious, inviting, hand washing training, water quality.



Appealing aesthetics – creating a feeling of space in a limited room size to improve the user experience and feelings of wellness.



Sustainability – using less water through more efficient flushing and push or sensor taps, also in combination with low flow aerators.



Simpler, faster cleaning - products whose design allow for cleaning which is effective for hygiene reasons and which is quick, to ensure reduced costs.



Durability - the ability to withstand robust use by young children over time to minimise the need for replacement and repair.



Easy maintenance - considered design which enables quick access for repair and maintenance, for faster interventions and lower cost.

## Our technology at your service

Self-closing and touch-free taps: Reduce water waste by delivering water only when needed.





#### Self-closing taps

Self-closing taps provide easy and intuitive use for younger age groups.

# quick cleaning.





Reduce splashing.

Low flow aerators

Reduce water consumption, still ensuring full comfort of flow.

and hence more hygiene in crowded, high-use environments like schools.







### Sensor taps

Sensor taps are touch-free and ensure full hygiene and



### All-in-one taps

Easy to install and easy to clean 2-in-1 solution, giving you both water and soap.



#### EasyFix+ installation

The EasyFix system from Ideal Standard makes fitting quicker and easier and is 50% faster than classic installation systems.

#### **Rimless toilets**

Ensure easy cleaning

# Leaders in performance

From comfort and safety to hygiene, durability and sustainability, excellence in performance makes everything possible.

Combining experience and expertise allows us to push past limitations into new possibilities, and deliver innovations that set a new standard in washrooms and bathrooms. It's ingenuity at its best. It's leadership in performance.

## FirmaFlow<sup>®</sup>+

## Engineered to last.

Ideal Standard pioneered the ceramic mixer tap disc cartridge in 1969, revolutionising the way people use bathrooms forever and making it possible to create the single lever tap.

Some 50 years on, the evolution of this innovation, FirmaFlow®+, continues to set the standard for ceramic discs through exceptional engineering and extraordinary durability, offering heat resistance up to 90°C. FirmaFlow®+ delivers incredibly smooth operation for 750,000 cycles, ten times the EU norm (EN817) and enough to last a family of four 20 years\*.

750.000+ full use cycles, 10x the European norm (EN817)

90° heat resistant

**20 + years** of daily use for a family of four\*

\*Based on five uses per day per person as well as typical water conditions and use. Test results only apply to our 38mm cartridge.



LEADERS IN PERFORMANCE - 17

## RimLS+®

## Engineered for hygiene.

With every flush, RimLS+ delivers a powerful whole-bowl clean with no place for bacteria to hide. Splash-free and easier to clean, RimLS+<sup>™</sup> is the go-to solution for busy bathrooms.

88% of households would buy an Ideal Standard RimLS+ toilet. A toilet with excellent hygiene performance.\*



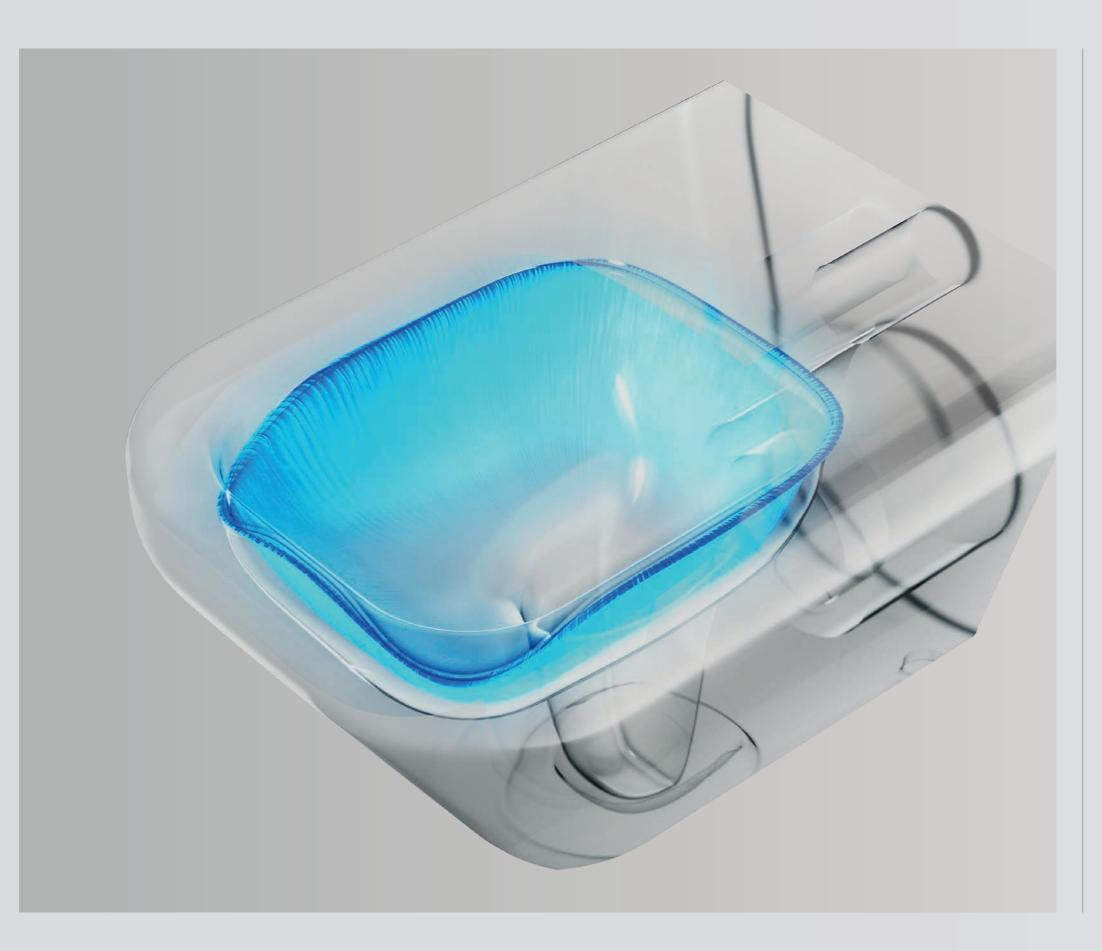
\*Result of a user survey commissioned by Ideal Standard and conducted by the institutes TCV-/isi-GmbH [n = 1,000 households with residential property – Germany n=500; Italy n=500], based on the outcome of external test conducted by X-Tech srl for Ideal Standard measuring hygienic parameters of the toilet flush [unwashed toilet area, number of water splashes]. Scientific Supervision of User Survey: Prof. Dr. Andreas Scharf, University of Applied Sciences Nordhausen

ProSys®

## Engineered for your peace of mind.

The ProSys® installation system provides complete pre-wall solutions for all washroom fixtures: toilets, washbasins and urinals. With different products for solid and dry wall applications, ProSys® is ideal for a wide variety of projects. This versatile range combines seamlessly with ideal Standard's range of ceramics and fittings to ensure optimal performance. With end- toend quality control and exceeding testing standards, the ProSys® system provides complete peace of mind.







Silent, superior, splash-free flushing, even at low water volumes. For spaces where hygiene is paramount, and for washrooms where first impressions are essential, AquaBlade® is the ultimate design solution.

CLEANER

QUIETER AquaBlade® is proven to be up to 25% quieter than equivalent models.

SMARTER

## Aquablade®

## Engineered for hygiene.

AquaBlade® technology ensures 95% of the surface is cleaned every time.

More effective and efficient use of water compared to standard flushes.



## Solutions for pre-school (3-5 years of age)

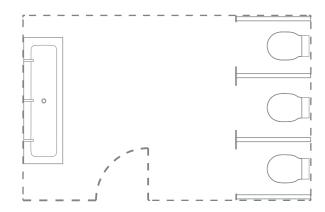
### Washrooms that improve confidence.


At this age, children are developing their confidence in going to the bathroom, with many still using a potty at home. Their school washroom needs to make them feel comfortable, happy to use the toilet and wash their hands themselves.

# Washrooms that improve confidence.

Sensorflow 21 taps offer superior hygiene and efficiency, while the Broadway wash trough is robust and quick to clean. Washing is made easy for little hands.

Our Splash range has been carefully designed to create an inviting environment, making for an easy transition from home to public washroom and showing a playful side, with colours and sizes appealing to little ones.






Sensorflow 21 Wall spout



## Pre-school bathroom



## **OTHER COMBINATIONS**

CHERWELL 21

SPLASH





Under countertop basin Code S268701

Semi- countertop basin Code \$043601

AVON





Self closing pillar taps Code B8267AA

Self closing mixer Code B8263AA



27

26

SENSORFLOW 21

BROADWAY



Wall Spout Code A4846AA

Finishes: AA Chrome



Washtrough, no upstand Code \$123901

#### Finishes:

O1 Glossy White



Basin Code S269001

CONTOUR 21



Basin semi-pedestal Code E784001



Angled deck mounted soap dispenser Code A9210AA

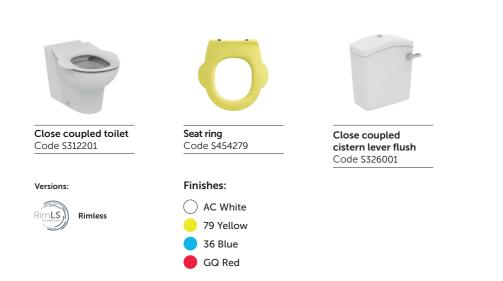
Panel mounted version-A9209AA



Upright deck mounted soap dispenser Code A9208AA

## Pre-school bathroom

SPLASH



## **OTHER COMBINATIONS**

SPLASH Back to wall toilet Code \$312201 Finishes: Finishes: O1 Glossy White AC White







Seat & cover Code \$453336



79 Yellow **36** Blue GQ Red



Close coupled toilet Code \$304601 Close coupled, push



CONTOUR 21





Seat ring Code \$405701



Seat & cover Code \$405601

**36** Blue

GQ Red



29



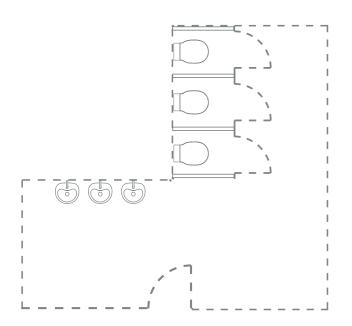
# Solutions **for primary school** (5-7 years of age)

A big step, made smaller.

When starting primary school, most children are at a stage when they are beginning to visit the toilet alone, possibly for the first time. With its bright colours and fun design, our Splash range enables this transition by making the washroom into an appealing space to visit.

# Promoting hand washing, reducing water wastage.

For children of this age, going to the toilet is often a barrier to playing, so it's essential to make the washroom an attractive environment they won't rush to leave without washing their hands thoroughly. At the same time, we recognise the importance of the considered use of resources, which is ensured through taps which automatically turn off after a set number of seconds, avoiding unnecessary water wastage.







## Primary school bathroom



## **OTHER COMBINATIONS**



CONTOUR 21



CHERWELL 21



Under countertop basin Code \$268701

Finishes:

Finishes:



🔵 01 Glossy White

Finishes: 🔵 01 Glossy White

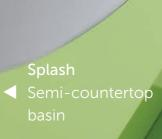
Basin Code S269001

SPLASH









## Primary school bathroom

## OTHER COMBINATIONS

AVON





Self closing Bib Tap Code S7241AA

Self closing pillar taps Code B8267AA

#### SENSORFLOW 21



Wall Spout 150mm Code A4846AA

Compact Deck Mixer Code A4852AA



Wall spout 230mm Code A4849AA

#### CONTOUR 21



Angled deck mounted soap dispenser Code A9210AA


Finishes:



Panel mounted soap dispenser Code A9209AA

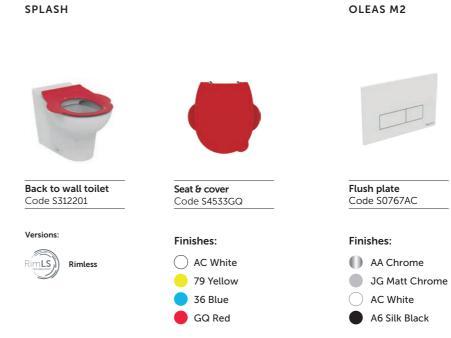


Upright deck mounted soap dispenser Code A9208AA



## Primary school bathroom





## **OTHER COMBINATIONS**

SPLASH





Close coupled toilet Code \$312201

Seat ring Code \$454279 Close coupled cistern lever flush Code \$326001

Finishes: Finishes: O1 Glossy White O AC White Versions: RimLS Rimless

979 Yellow **36** Blue GQ Red

39

#### CONCEALA 2



#### Side inlet cistern Code \$364367

Pneumatic single flush valve, no flush plate, 4/2.6 or 4.5/3 litre flush

#### CONTOUR 21





#### Close coupled toilet Code \$304601

Close coupled, push button - \$306401 Close coupled, lever cistern - \$369601



Back to wall toilet Code \$304601



Seat & cover Code \$405601

Seat ring only -S405701

#### Finishes:





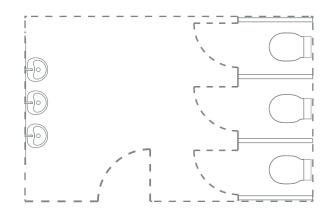
# Solutions **for junior school** (7-11 years of age)

### Simplistic facilities with an air of maturity.

As children enter junior school, they want to feel more grown-up, progressing from facilities tailored to younger ones. The flexibility of the Splash range offers larger basins and WCs while keeping design continuity throughout the washrooms at different stages of school life.

# Sophisticated design for older children.

Adding a semi-pedestal to the 50cm basin adds a level of sophistication for the older child while at the same time concealing pipework. This washroom also features the new Splash wall hung pan with rimless technology, designed for easy cleaning also inside the bowl.

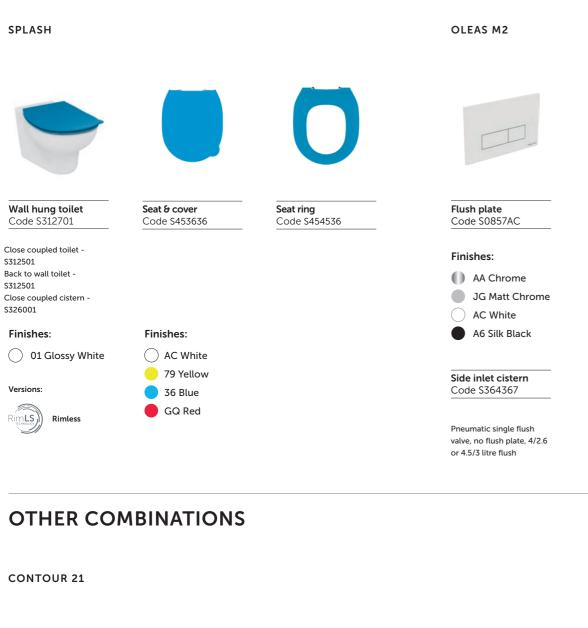








## Junior school bathroom





Close coupled WC bowl Code \$304701

305mm high

Finishes:





Close coupled

Code \$306401

Finishes:

O1 White

LJ Grey

🔵 36 Blue

GQ Red

push button cistern

Back to wall toilet

Code \$304701

355mm high



Seat & cover Code \$405801

Finishes:

O1 White

LJ Grey

**36** Blue

GQ Red

Seat ring Code \$405901








44



## Junior school bathroom





Under countertop basin Code S268701

Semi- countertop basin Code \$043601



#### AVON



Self closing mixer Code B8263AA

#### Finishes:

AA Chrome

#### CONTOUR 21



Angled deck mounted soap dispenser Code A9210AA

Deck mounted version-A9209AA Angled deck mounted version-A9208AA



Wash trough with upstand Code S0751W4

Finishes:





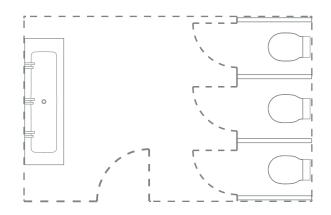
# Solutions for secondary school (11-16 years of age)

### Washing spaces that students feel at home in.

As children move towards adulthood, washrooms become more like conventional washing spaces. However, many of the principles of designing a washroom established in earlier years still apply. Bright airy spaces are a must, with contemporary fixtures and fittings that are durable and easy to keep clean.

# Minimal aesthetic, outstanding practicality.

The Contour 21 troughs give a feeling of modern minimalism with a streamline shape and a sleek satin finish. Integral upstands ensure hygiene and reduced splashing while fully skirted panels conceal pipework and plumbing, at the same time being readily accessible for servicing.







## Secondary school bathroom

CHERWELL 21

SENSORFLOW 21





Under countertop basin Code S268701

Wall Spout 23cm with separate sensor Code A4182AA

48cm option-S268801 Finishes:

🔵 01 Glossy White

CONTOUR 21

SENSORFLOW 21





Wash trough with upstand Code \$0751W4

Finishes: W4 Grey 9 79 Yellow **36** Blue

Panel mounted soap dispenser

Code A9209AA

GQ Red

Panel mounted version-A9210AA Angled deck mounted version- A9208AA

## **OTHER COMBINATIONS**

CONTOUR 21

MARLOW 21





Rectangular undercountertop basin

Undercounter basin 48cm Code S268401

Code S268901

52

AVON



Self closing mixer Code B8263AA

Finishes: AA Chrome

AVON



Self closing pillar taps Code B8267AA

53

Secondary school bathroom		
PROFILE 21	CONTEMPORARY	CONCEALA 2
Back-to wall toilet	Flush plate	Pneumatic dual flush
Code S309501 Slow close seat & cover- S410201	Code S4399AA	concealed cistern Code E212567
Finishes:	Finishes:	
O1 Glossy White	<ul><li>AA Chrome</li><li>MY Stainless steel</li></ul>	

## OTHER COMBINATIONS

CONTOUR 21+



**Back to wall toilet** Code \$0439HY

Seat & cover-S406501

ProSys® Technology





OLEAS M2

Flush plate Code S0767AA

**Toilet paper holder** Code A9127AA

#### Finishes:

AA Chrome

- JG Matt Chrome O AC White

Finishes:

AA Chrome



IOM











# Solutions for accessible bathroom

Accessible design with the user in mind.

Toilets for disabled pupils, staff or visitors and washrooms should be practical while still retaining elements of elegant design and outstanding engineering. Our Doc M packs have been created to surpass regulations that architects and installers must work to, ensuring a comfortable user experience in an appealing space.

# Accessibility with all things considered.

Our products are packed with meaningful technologies aimed at making life easier, safer, better. Here are a few key benefits our products offer.



Visual contrast between sanitaryware, grab rails, alarm cord and walls improve visibility for users.



Toilet seat in contrasting colour.



Extended lever single mixer taps are easier to control for people who may have limited mobility and co-ordination.



Concealed cistern accessible via tamper proof plate to prevent accidental damage.



Smooth surfaces with rounded edges help to prevent the build-up of dirt and germs.



Fittings which adhere to guidance in BS 8300-2:2018+A1:2010 for design of accessible and inclusive environments



## The accessible bathroom

## Doc M Back-to-Wall WC Pack

Left hand -Code S0685-Right hand -Code S0686-

Pack includes:



CONTOUR 21+



 Right hand basin
 Basin mixer

 37cm handrinse
 Single lever sequential

 washbasin, right hand
 thermostatic basin mixer.

Finishes:

ACCESSORIES



**Back rest cushion** 



Finishes:

AC White

CONCEALA 2

Cistern with syphon

Universal height side inlet cistern with syphon and long lever - 4.5 or 6 litre flush

RAILS











Spatula lever

75cm projection

Back-to wall toilet

Finishes:

AC White

Finishes:

CONTOUR 21



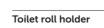
Top fix toilet seat with retaining buffers



40x17cm back rest rail



rail T



Contour 21

60cm and 45cm version



60



## The accessible shower room

## Doc M Exposed Shower Room Pack

Code \$0755-

#### Pack includes:

CONTOUR 21+

IDEALRAIN





CATEGORY 5

Hose retainer

Finishes:

AA Chrome

shower valve

Thermostatic exposed

kit with M1 rainshower, fixed riser, M3 handspray and diverter for exposed mixers

system

Round shower

#### ACCESSORIES





Folding shower seat

Grab rail

3x 60cm grab rail

Back rest



Grab rail

45cm grab rail



Drop down rail

2x 80cm drop down rail

Shower curtain rail

120 x 120cm




Multy-system

150x200cm

shower curtain

Plastic clothes hook screw to wall





# Solutions for teachers and staff.

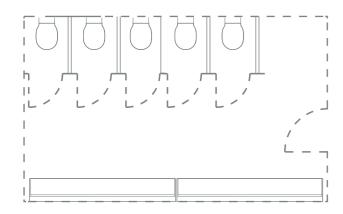
### A modern space for the busy professional.

Attractive facilities for teachers and staff are important as the washroom is a sanctuary for professionals during the school day. We offer a wide choice of basins, troughs, WCs and taps which create a smart, contemporary space for busy staff in educational environments..


# Superior build quality meets smart design.

Ideal Standard washrooms combine sleek and contemporary aesthetics with superior build quality and smart design that enhance user experience while ensuring durability and making cleaning and maintenance simpler and more economical. The robust white Silhouette trough combines here with Sensorflow 21® infrared sensor taps.

The clean and minimal look is completed by Sphero urinals, which deliver a smarter urinal range that's fit for the modern world.







## Teachers and staff bathroom

#### SILHOUETTE

SENSORFLOW 21

Compact Deck Mixer Code A4852AA

Deck mounted version

temperature control

operated With or without

Battery operated or mains



Wash trough with waste Code \$062801

Wall or vanity mounting

Made with Solid Surface







240

300

Finishes:

01 Glossy White



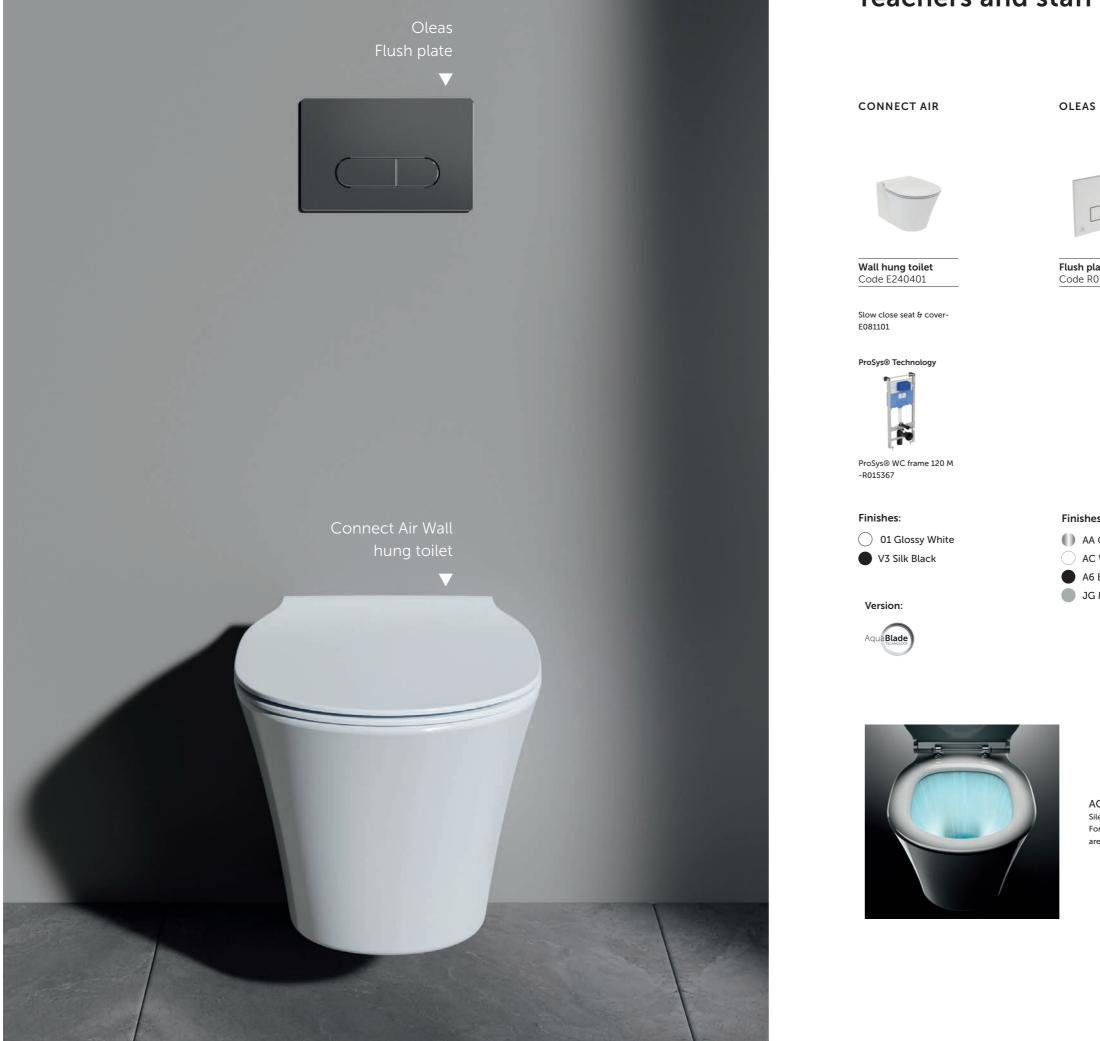
Finishes:

Versions:

2, 3, 4 or 5 person troughs



## **Teachers and staff bathroom**





Flush plate Code R0121AA

Finishes:

AA Chrome

O AC White

A6 Black

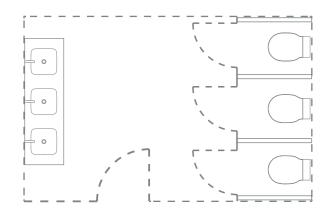
JG Matt Chrome

#### AQUABLADE

Silent, superior, splash-free flushing, even at low water volumes. For spaces where hygiene is paramount, and for washrooms where first impressions are essential, AquaBlade® is the ultimate design solution.

# Technology that's smart and beautiful.

Intellimix<sup>®</sup> is the perfect combination of sleek, contemporary design and superior hygiene, enabled by a full handwashing cycle. Our smart touchless tap dispenses water and soap, enabling you to manage quantities of both in a way that's economical and sustainable.





Contour 21 Under countertop basin



Singular<sup>\*</sup> from Ideal Standard



INTELLIMIX®



Smart sensor tap Code A7488AA

Easily change settings and view statistics via the Intellimix® by Ideal Standard app.

A7708AA

Finishes: AA Chrome B3 Black Onyx

# Teachers and staff bathroom

Touch free water tap with integrated soap dispenser.

Integrated soap outlet for Intellimix® Mild Antibacterial Foam Soap

Panel mounted version -

CONTOUR 21



Under countertop **basin 42cm** Code S268901

With overflow

Without tap hole

Rectangular, round, or oval design

### 42





Finishes:

🔵 01 White

### Teachers and staff bathroom



BLEND CUBE





Back to wall toilet Code T376401

**cover** Code T392701

Soft close seat & cover – to be purchased separately



ProSys® WC cistern 120M - R031767

### Finishes:

O1 Glossy White 🔘 V1 Silk White





SYMFO



**Flush plate** Code R0129RX

Water-saving dual flush

No-touch actuation through sensors with LED signs

One piece tempered glass

Conversion kit needed (R015867)

Finishes:







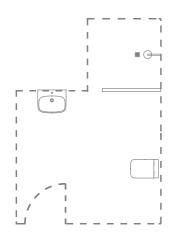
# Solutions for boarding school

### Facilities that make an instant impression.

Bathrooms and washrooms in private schools should be comfortable and welcoming, providing reassurance to young people who may be away from home for the first time. They must also convey a feeling of quality to parents with high expectations and a desire to see their children living in superior accommodation.

# For a space that's easier, cleaner, calmer.

No room should compromise on aesthetics or experience. Thanks to its modular design, our i.life A and Ceraplan ranges bring beauty to any space. Pure, rounded lines create a space that flows, while clever technology ensures greater hygiene and improved water efficiency.







## Boarding school bathroom

I.LIFE A

CERAPLAN





Mini basin mixer Code BD208AA

Finishes: AA Chrome

Versions:

IQ

R &

Technology: Firma**Flow**®

Easyfix+

**Bluestart**<sup>®</sup>

**Basin** Code E246101

40cm wide With overflow



35 RH Ô

55 • 60 •

### Finishes:

01 Glossy White

Versions:

1 tap hole

Can be paired with pedestal, semi pedestal (not for 35 LH/RH) and syphon





## Boarding school bathroom

### I.LIFE A

### OLEAS





**Flush plate** Code R0121AA

Wall hung toilet Code E247301

Slow close seat & Cover -T453101 to be purchased separately Seat & Cover -T453001 to be purchased separately

ProSys® Technology



ProSys® WC frame 120 M -R015367

Version:



### Finishes:

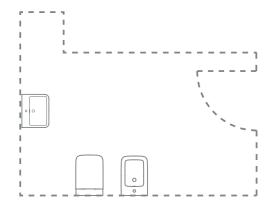
01 Gloss White





# Clever design that maximises space.

Why should smaller rooms miss out on stylish solutions? i.life S enhances compact bathrooms with intelligent touches that simply work. Reduced projection basins & WC bowls feature clever design to perform perfectly while saving space and staying true to i.life's design principles.



i.life S Back to wall toilet

 $\mathbf{\nabla}$ 

Singular™ Solutions from Ideal Standard.

88

89





° O

91

90

# Boarding school bathroom

CERAPLAN



**Pedestal** Code T519901

Semi pedestal-T519601



**Basin mixer** Code BD220AA

Mini basin mixer available

Finishes:



### Versions:



Technology:

Firma**Flow** 

ACCESSORIES



**Mirror** Code T3350BH

# Boarding school bathroom

I.LIFE S





SOLEA P2


Back to wall toilet Code E260801



ProSys® Technology



ProSys® WC cistern 150P - R042967






Wrapover soft close seat Code T473701

Finishes:







# Solutions for sports centres.

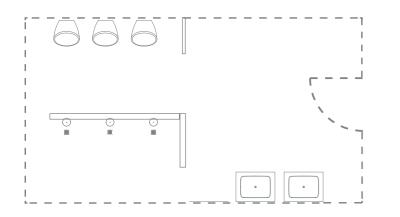
### A space for users with high expectations.

High quality washroom facilities are essential to the overall sports centre and gym experience. Users demand clean, contemporary environments before and after physical activity, stepping out of the into clean, hygienic and visually attractive spaces.

# Less flow, but flawless.

Singular<sup>™</sup> Solutions from Ideal Standard. The Sensorflow® shower combines elegant and timeless aesthetics with superior build quality and smart design, including low flow rates which meet BREEAM and LEED standards, without detracting from the showering experience. This innovative electronic shower is available in matt silver and silk black finishes.

The clean and minimal look is completed by Sphero® urinals, which deliver a smarter urinal range that's fit for the modern world.







Sensorflow® Shower panel



### SENSORFLOW®

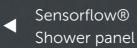


panel Code A7924XG

Battery operated

Mains power supply -A7923XG

### Finishes: SI Matt Silver XG Silk Black



1

### TOUCHLESS SHOWER

Water saving low-flow shower, perfect for pre-mixed water supply showers in school gymnasiums and sports centres.

Flow rate ~6-8Lpm at 3 bar, adjustable spray head.

# Sports centres

SPHERO





**Maxi urinal** Code S074001

Rimless urinal bowl

Anti-splash geometry of the inner bowl

Rimless urinal bowl Anti-splash geometry of

the inner bowl Waterless version -\$073901

**Midi urinal** Code \$073701



SENSORFLOW 21

Urinal sensor -Low pressure Code A7058AA

High pressure version: A7001AA

ProSys® Technology



ProSys® Urinal frame-R016367

### Finishes:

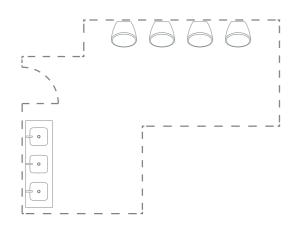
O1 Glossy White




# Simple installation outstanding performance.

Water-saving functionality is essential in the modern washroom, where sustainability is as important as aesthetics. These products deliver both, with the super-efficient Sensorflow 21 infrared sensor tap in rim, panel or wall-mounted options and the elegant, Contour 21 undercountertop basin featuring an easy-to-clean yet contemporary design.

The Connect Air toilets feature Ideal Standard's Aquablade technology, providing silent, superior, splash-free flushing, even at low water volumes.







Contour 21 under-countertop basir

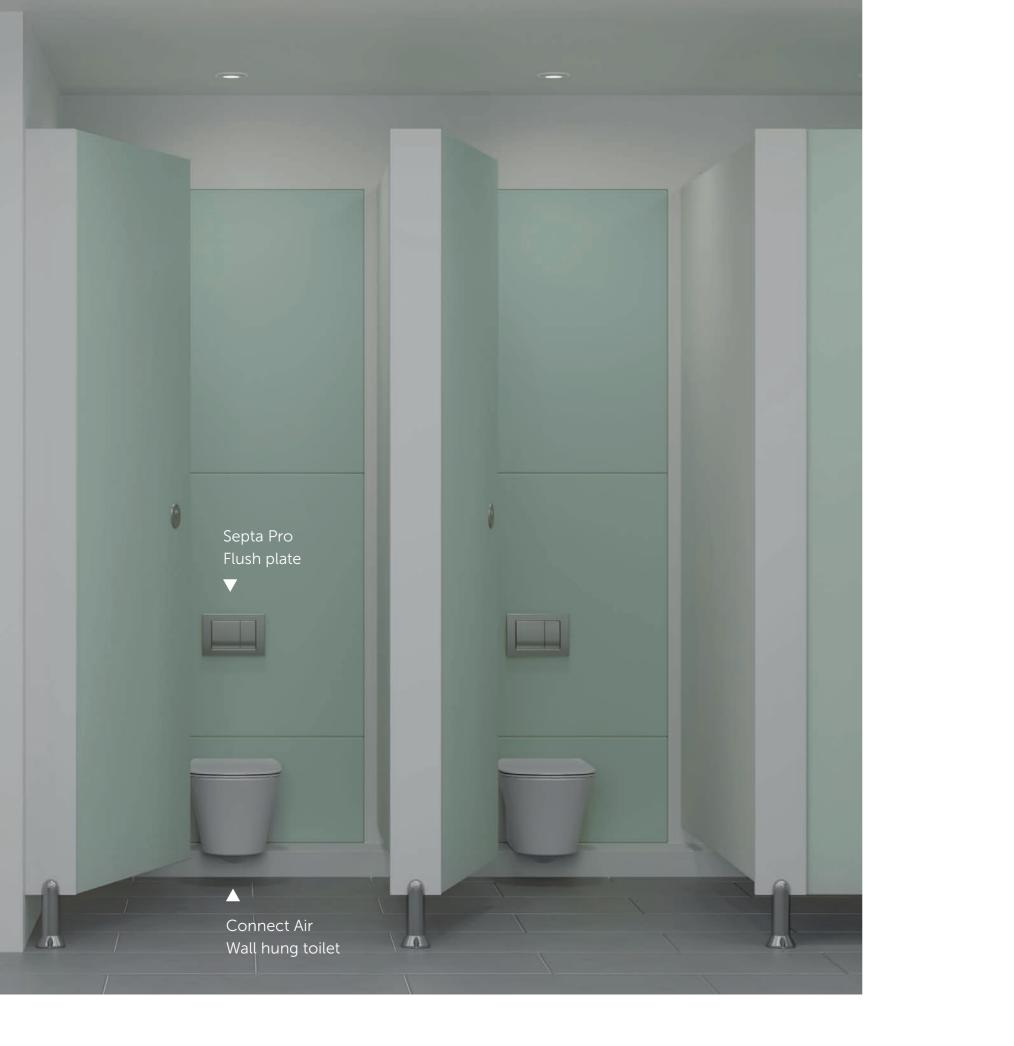
104

)5

sorflow Ired sensor tap







# Sports centres

### CONNECT AIR



Wall hung toilet Code E240401

Slim e seat & cover – E081101

ProSys® Technology



ProSys® WC frame 120 M - R015367



### Finishes:

🔵 01 Glossy White V3 Silk Black



### SEPTA PRO

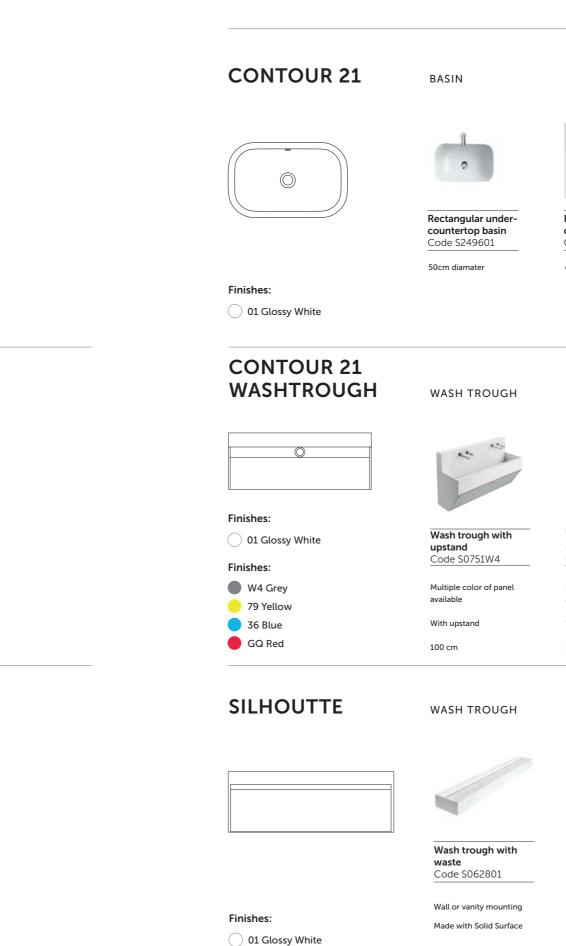


**Flush plate** Code S0858AA

### Finishes:

AA Chrome





# Our products **overview**

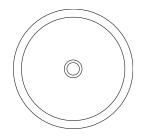
Round under-

38cm diamater

48cm diamater

countertop basin Code S268701

### CHERWELL 21





BASIN

countertop basin Code S268801

48cm diamater

Finishes:

### MARLOW 21



BASIN



Oval underasin countertop basin 1 Code \$268401

55cm diamater

🔘 01 Glossy White

Finishes:



111

BASIN



Rectangular undercountertop basin Code S268901

42cm diamater



Right hand basin Code S247401

37cm handrinse washbasin, right hand

Left hand - S247301 Central taphole - S212201



Wash trough with upstand Code S0752W4

Multiple color of panel available

With upstand

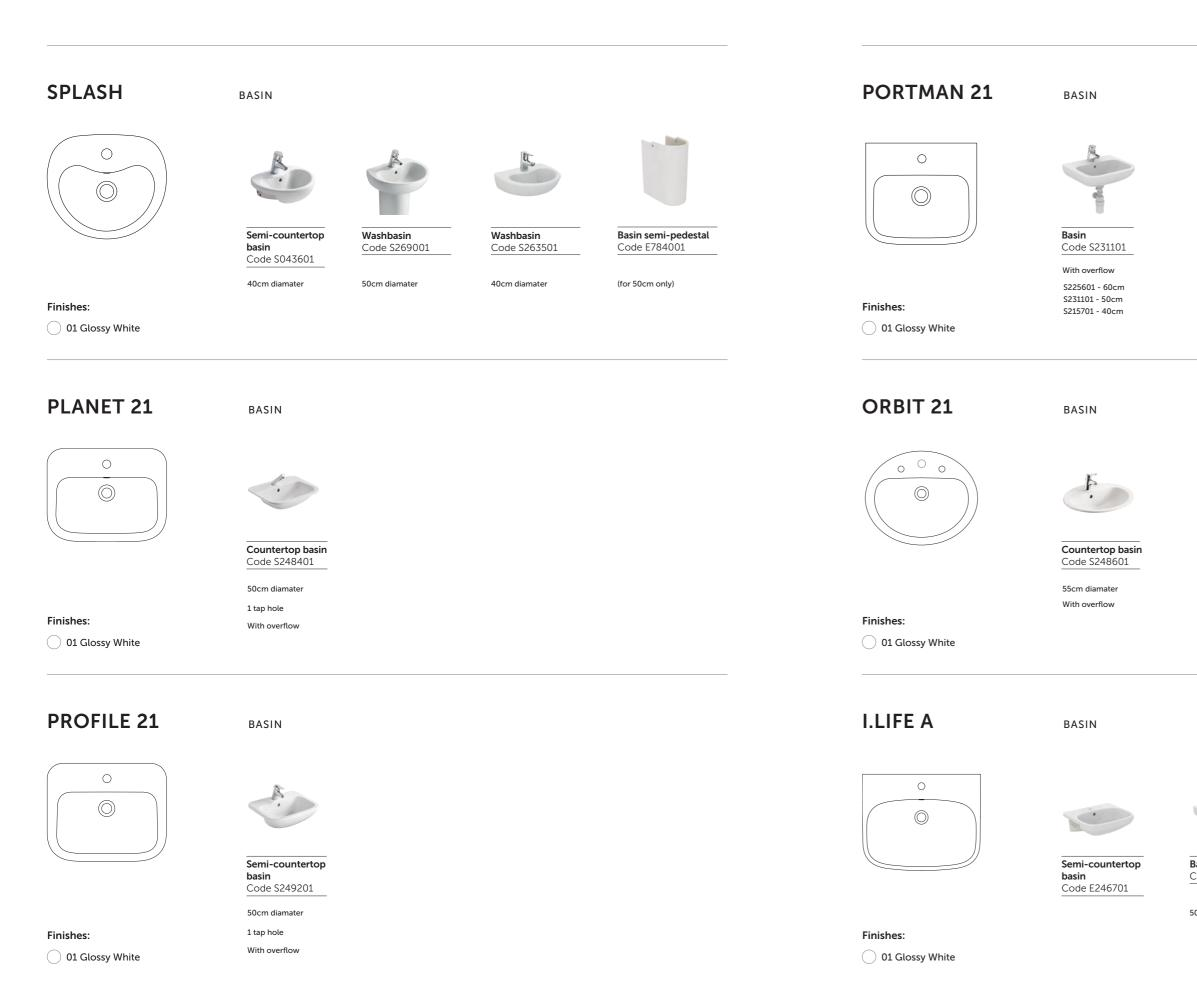
150 cm

### Versions:

2, 3, 4 or 5 person troughs

S062801 - 3000mm S062701 - 2400mm S062601 - 1800mm S062501 - 1200mm Recommended fixing heights for wash basins and wash troughs:

(floor to front rim); Nursery use 600mm Infant use 700mm Junior use 750mm Senior/adult use 780-800mm.



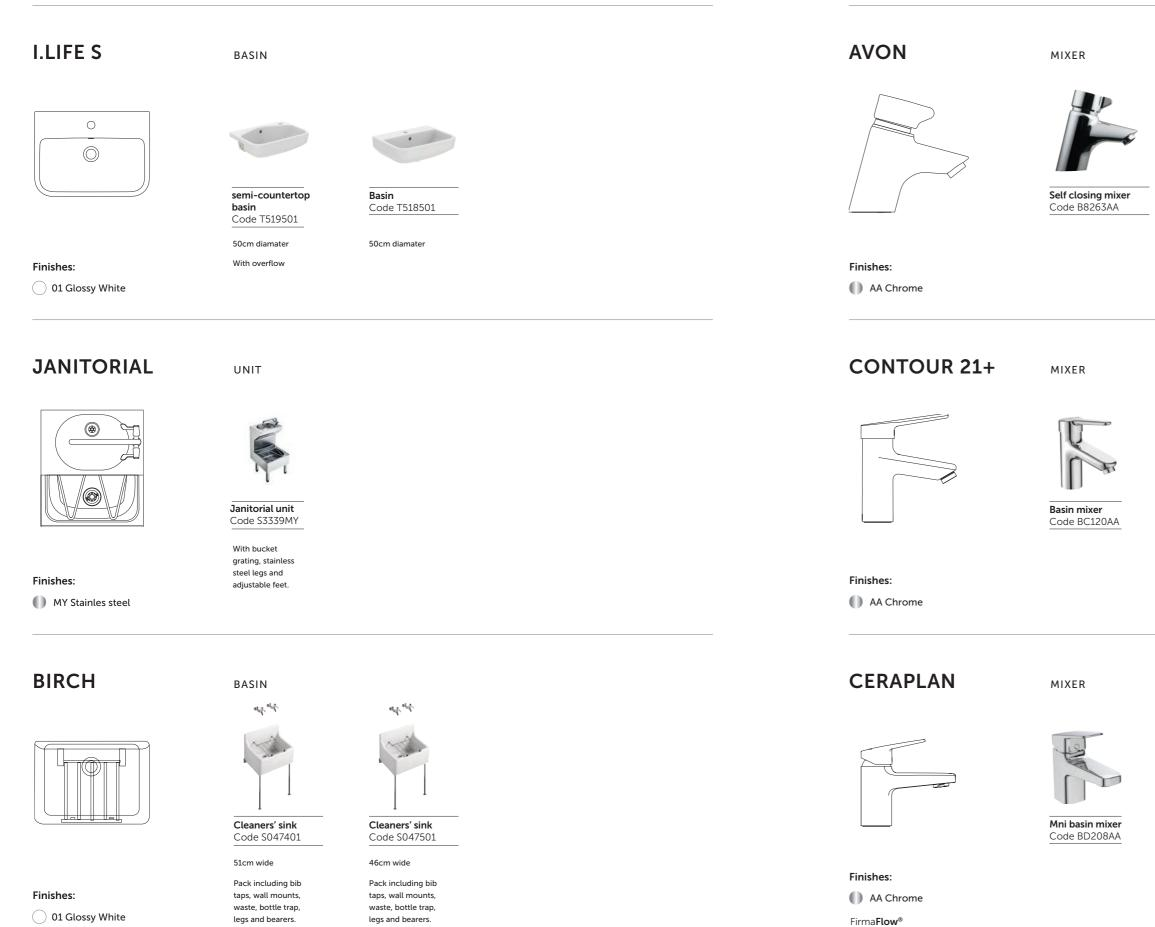


**Basin** Code E245901

50cm diamater

Recommended fixing heights for wash basins and wash troughs:

(floor to front rim); Nursery use 600mm Infant use 700mm Junior use 750mm Senior/adult use 780-800mm.





Self closing pillar taps Code B8267AA



Self closing Bib Tap Code S7241AA



Basin mixer Code A6696AA

Single lever sequential thermostatic basin mixer.

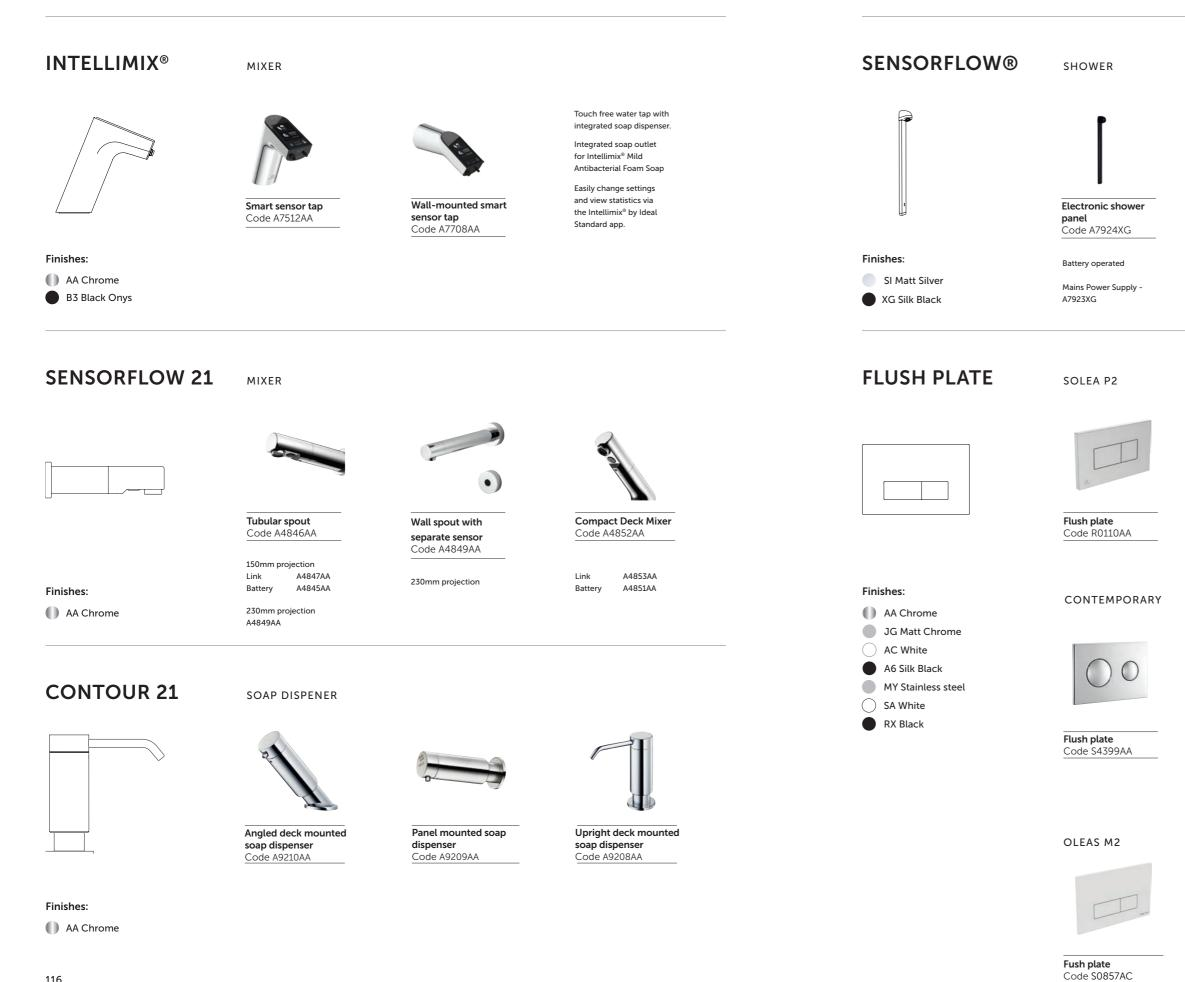


Basin mixer Code BD220AA



Basin mixer Code BD246AA

Including click waste



### SEPTA PRO



Flush plate Code S0858AA

### SENSORFLOW 21



Urinal sensor -Low pressure Code A7058AA

High pressure version: A7001AA

Low pressure link: A7059AA High pressure link: A7002AA

### OLEAS M2



```
Fush plate
Code R0121AA
```

Ideal Standard

### SYMFO

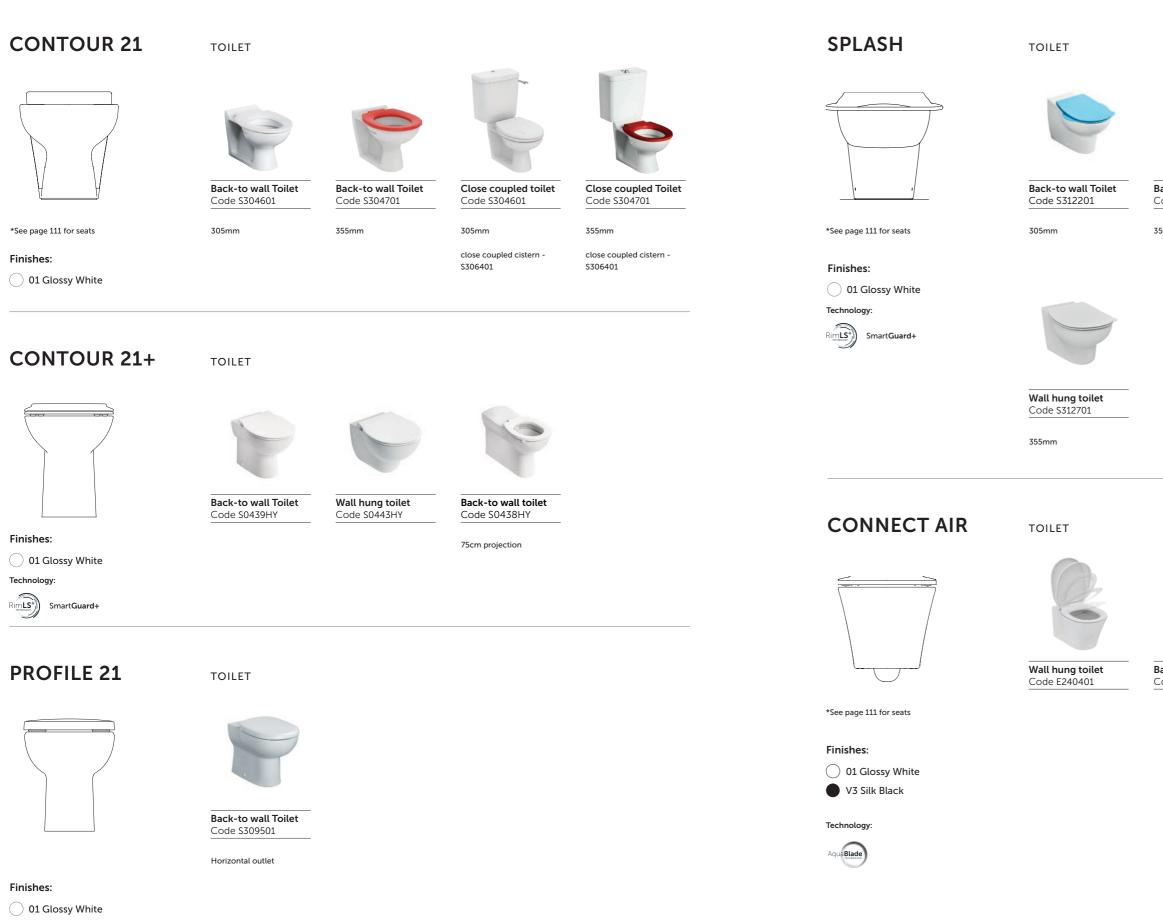


Flush plate Code R0129RX

No-touch actuation through sensors with LED signs

Conversion kit needed (R015867)

117



119



### Back to wall toilet Code \$312501

355mm



### Close coupled toilet Code \$312201

305mm

4/2.6 litre dual flush lever cistern -S326001



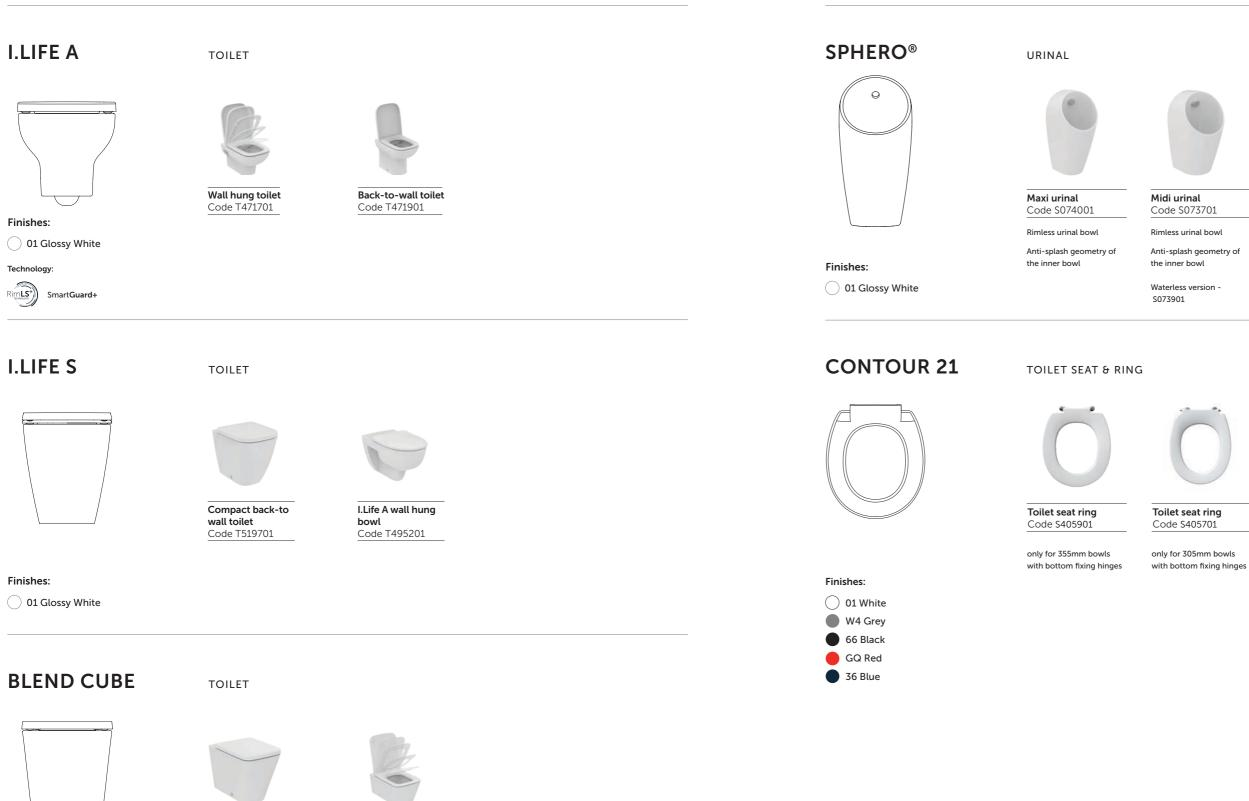
### Close coupled toilet Code S312501

355mm

4/2.6 litre dual flush lever cistern -S326001



Back to wall toilet Code E143201



Finishes:

🔵 01 Glossy White 🔵 V1 Silk White

Back-to wall toilet Code T376401

Wall hung toilet Code T368601

Technology:

121

120



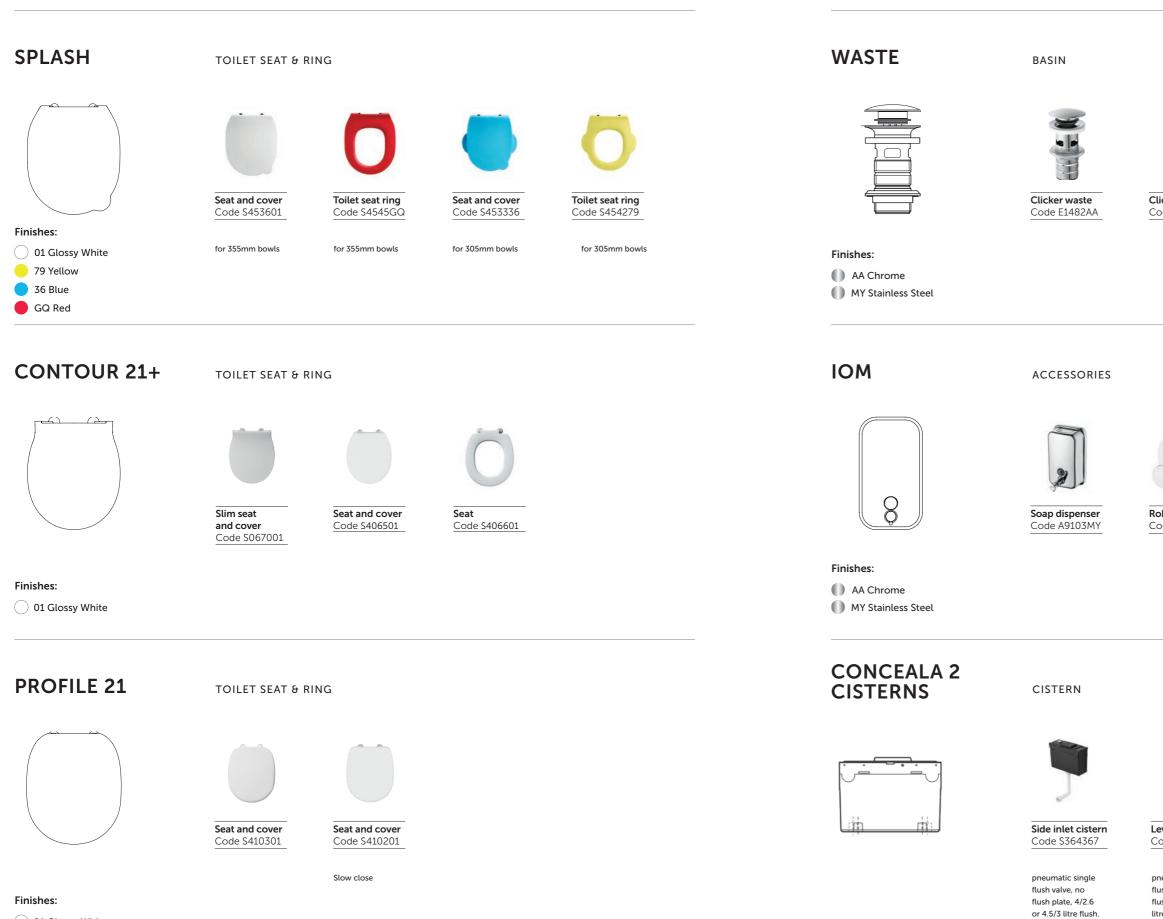
Seat and cover Code \$405801

only for 355mm bowls with bottom fixing hinges



Seat and cover Code \$405601

only for 305mm bowls with bottom fixing hinges



🔵 01 Glossy White

123



Clicker waste Code S8803AA



Swivel waste Code S8733AA



**Strainer waste** Code S8722AA



Robe hook Code A9115AA



Toilet roll holder Code A9127AA



Lever cistern Code S361767

pneumatic dual flush valve, no flushplate, 6 or 4.5 litre single flush.



Side inlet cistern Code E212567

pneumatic dual flush, no flushplate, 6/4 litre dual flush.

(E212667 - Bottom inlet)

### VALVES ACCESSORIES

IOM





Thermostatic mixing valve Code A5900AA

Code A9115AA





### **JANITORIAL / CLEANERS PRODUCTS**

BIRCH 14. <sup>16</sup>







taps, wall mounts,

Product for replacement and refurbishment

PORTMAN 21

With overflow

### **BASINS & WASH TROUGHS**



BROADWAY



SPLASH



180cm Wash trough Code \$123801

120cm - S123901

Basin Code \$263501

S263601

Two tap hole basin-With overflow



ORBIT 21

Basin Code S231101





PLANET 21



JANITORIAL





Pack including bib

taps, wall mounts,

waste, bottle trap,

legs and bearers.

Cleaners' sink Code S047401

125

124



With bucket grating, stainless steel legs and adjustable feet











Cleaners' sink Code \$047501 45cm wide Pack including bib

51cm wide





WASTES



H Clicker waste Code E1482AA

Clicker waste Code S8803AA



Robe hook



Soap dispenser Code A9103MY





Toilet roll holder Code A9127AA



Code S8733AA



Strainer waste Code S8722AA



waste, bottle trap, legs and bearers.

# Guarantee

# 5 years on taps and mixers, lifetime on all ceramic products.

Our confidence in the quality and reliability of our product allows us to offer outstanding extended guarantees on all our products – where the product fails within 5 years/lifetime we offer a free replacement or replacement part (or nearest equivalent). So when your washroom has been satisfactorily installed and is working well, please ensure you register your guarantee.

This guarantee is transferable – it applies to the product not the purchaser provided the guarantee registration is passed on to the new owner.

Liability is limited to individual products and the guarantee does not cover the consequential loss or damage or installation costs. This guarantee does not affect your statutory rights. Products must be installed, used and cared for in line with our fixing instructions and local water regulations, and room must be adequately ventilated.

Parts (eg. flushvalves) are guaranteed for five years and will be replaced if found to be faulty.

### Armitage Shanks

Armitage, Rugeley, Staffordshire, WS15 4BT Tel 01543 490253 Fax 01543 491677

### Armitage Shanks Dublin Ltd

3013 Lake Drive, Citywest Business Campus, Dublin 24 Tel: 003531 456 4525

www.idealspec.co.uk

127